COUNTY OF SACRAMENTO VOTER REGISTRATION AND ELECTIONS



ELECTION ADMINISTRATION PLAN COVID-19 UPDATE

County of Sacramento

Voter Registration & Elections

7000 65th Street, Suite A

Sacramento, CA 95823

(800) 762-8019

voterinfo@saccounty.net www.elections.saccounty.net

Table of Contents

l. \	VOTE CENTERS	4
A.	Services Available	4
B.	PPE Issued to every Vote Center for Election Officers, voters, and observers	5
C.	Layout & Set-up:	5
D.	Signs	7
E.	Change of Location/Closure Procedure	7
F.	Vote Center/Ballot Returns.	7
II. I	ELECTION OFFICERS (POLL WORKERS)	8
A.	Recruitment	8
B.	Training	8
C.	Traffic Directors	8
D.	Difficult Situations	8
II. E	BALLOT DROP BOXES & BALLOT COLLECTION	9
III.	VOTER REGISTRATION & ELECTIONS OFFICE	10
A.	General Office Set-up & Disinfectant Plan.	10
В.	Ballot Processing	10
C.	Observers/Media	11
IV.	OUTREACH & MESSAGING	11
A.	Vote by Mail: All Vote by Mail packets will include:	11
B.	Accessible Vote by Mail (AVBM).	11
C.	Vote Center Procedures.	12
D.	Outreach Efforts	12
E.	Toolkit & Resources:	13
Att	tachment A – CVIG Sign Sample	14
Att	tachment B – Vote Center Layout Sample	15
Att	tachment C – Vote Center Disinfectant Procedures	16
Att	tachment D – Vote Center Sign Examples (NOT FINAL)	17
Att	tachment E – Election Officer Training Layout	18
Att	tachment F – COVID Training Sample	19
Att	tachment G – De-escalation Tips	20
Att	tachment H – VRE Disinfectant Plan	21
Att	tachment I – Ballot Processing Layout	22

Introduction:

It is important that no voter has to choose between their health and safely participating in the November 3, 2020, Presidential General Election. As the cases of coronavirus continue to surge throughout the nation, Sacramento County is actively preparing for an inclusive and safe election.

Sacramento County Voter Registration & Elections (VRE) requires thousands of civic-minded individuals to help administer an election. The overall goal of the County will be to conduct an election under the original Voter's Choice Act, offering the same number of Vote Centers for 11 days and 4 days as were offered in the March Presidential Primary Election. However, the final number of locations will depend on facility and Election Officer availability.

Sacramento County plans to conduct this election in accordance with the <u>Secretary of State's Election Administration Guidance under COVID-19</u>.

Our goal is to ensure our voters and poll workers remain safe and healthy while providing this essential service to our community. This document will detail how we plan to achieve that goal with Vote Centers, Election Officer (Poll Worker) Training, Ballot Drop Boxes, Ballot Processing, Observers/Media, and Outreach/Messaging.



I. VOTE CENTERS

A. Services Available

- Voting in-person or Ballot "to-go". Services will remain the same at every Vote Center. Voters will continue to be able to vote in-person or pick-up their ballot at any Vote Center location. In addition, a voter's designee with a completed Ballot Pick-up Authorization form can pick-up a ballot for the voter at our office at 7000 65th Street, Ste A, or at any open Vote Center location to bring to the voter to complete. We advise these ballots be dropped off at any Ballot Drop Box location or Vote Center.
- Accessibility. Curbside Voting and a minimum of three Accessible Ballot Marking Devices (Dominion's ImageCast X devices, called "ICX") are available for use at every Vote Center location. Vote Centers will be set-up to ensure physical accessibility requirements, even with the new outside queuing. Vote Centers and ballot drop boxes will be physically accessible to voters with disabilities.

Voter Assistance.

- Guide Tethers are available to assist in leading voters who are blind or have low vision to a voting booth, ICX machine, a table, or on where to stand while waiting.
- Voters with disabilities should let an Election Officer know their specific needs upon entry to ensure adequate assistance is provided.
- Up to two people can come with a voter to assist them.
 Masks will be available for all, including children.
- o If a voter cannot or will not wear a mask, the Election Officer shall stay 6 feet away from the voter at all times. If a voter cannot or will not wear a mask, but requires assistance closer than 6 ft, the Election Officer will be required to wear a face mask, with a Face Shield or portable barrier for added protection.

• Hard/Physical Materials.

- Hard copies of State Voter Information Guides and measure information will be available on the Language Materials Table, however, voters are encouraged to access their County Voter Information Guide or State Voter Information Guide on their smartphones using the QR code provided. Voters are encouraged to mark their sample ballot included in their County Information Guide prior to visiting the Vote Center to help limit their time in the voting area. (See Attachment A for example)
- Secrecy Sleeves will not be available. For extra privacy voters will be directed to fold their ballot in half after they make their choices.

- Vote Center Experience Survey slips will not be available this election. Instead, call-in cards will be provided for voter questions, concerns, feedback, or to check the status of their ballot.
- While VRE will be providing a hard copy of the translated composite ballots, referred to as our Ballot Translation Guide, copies may also be printed by the Check-in Officer upon request.

B. PPE Issued to every Vote Center for Election Officers, voters, and observers:

- Individually wrapped masks, including child sizes
 - Voters will be strongly encouraged to wear masks, but voters shall not be turned away if not wearing a mask
 - o A mask will be offered to every voter without one
 - Script will be provided to Election Officers on how to handle these situations (See (II)(D) Difficult Situations)
- Disposable deli-style gloves available at each Election Officer station
 - To be disposed of after every voter or interaction
 - o If no gloves are available, sanitize hands after every voter
- One-time use pens
- Hand Sanitizer, located throughout the Vote Center and at all Election Officer stations, to sanitize upon entrance
- Face Shields, available upon request, will be offered as an alternative to voters who refuse to wear a mask
- Plastic Barriers
- MG Chemicals (70% Isopropyl Alcohol) will be used to disinfect:
 - o ICX machines, after every use
 - ICX Activation Cards
 - Voting booths, after every use
 - Election Officer laptops, printers, DYMO Labelers, USB units, including the Mobile Ballot Printer
 - Ballot Bags, after touching
 - Plastic Barriers: only if touched, sneezed on, coughed on, or after a voter without a mask
 - Guide Tethers
 - o Tables & Chairs, after every use
 - Stanchions

Material Safety Data Sheets (MSDS) with information on how to treat staff, should they have unsafe contact with a chemical irritant will be available at all Vote Centers .

C. Layout & Set-up:

 A sign indicating the maximum number of people that will be allowed in the voting area at one time will be posted at every Vote Center. This includes voters, observers, friends/family assisting the voter, and Election Officers. The formula used to determine this number is one person per 100 square feet. Election Officers, known as Assisting Officers, will be standing outside every Vote Center with the responsibility of:

- Monitoring maximum occupancy levels (walkie-talkies will be provided to larger locations)
- Accepting Vote by Mail ballots dropped off by voters. Voters just dropping off their voted ballot will not be allowed in the voting area, unless they require additional assistance. Glue sticks will be available at all Vote Centers to seal ballot envelopes
- Offering individually wrapped masks to every voter without one, including offering masks to children or other people that may be assisting the voter
- Monitoring Observers. Poll Watchers, Monitors, Campaign Representatives and Media will not be allowed inside the voting area without a mask. No exceptions
- Vote Centers without a protective overhang outside will be issued waterproof canopies
- For Vote Centers with more than one door, a clearly marked "Entrance" and "Exit" sign will be posted. For Vote Centers with only one entrance/exit, the Assisting Officer will monitor congestion at the doorway
- Each Vote Center will have a diagram of set-up that includes the maximum occupancy numbers and placement of where people should stand to practice social distancing (See Attachment B for an example)
- Blue painters' tape will indicate the location where voters shall stand to check-in; or wait for their ballot, ICX activation card, voting booth, or to use the ICX unit. These markings will be set-up prior to voting by the Election Officers (outside) and our Chaser team doing delivery of the equipment (inside)
- Stanchions will be provided to larger Vote Center locations to assist with queuing inside and outside the Vote Center
- Plastic barriers will be set-up at the Check-in station, Ballot Printing station, and CVR station. Additional barriers will be issued to each location to place or use as needed
- 20 extra chairs will be requested for use from the facility or issued by VRE if the facility cannot provide them. These shall be reserved for voters waiting in line
- A designated "Sanitation Station" (noted in Attachment A as "S")
 will be set-up with hand sanitizer and tissue
- Each station will be provided garbage bags for trash, used masks, used gloves, used pens, etc.

- One-time use only pens will be issued to the voter by the Ballot Officer or CVR Officer. Pens will be available at the Check-in Officer station, along with a scratch pad, to help with communication barriers.
- Disinfectant procedures will be included in every Voter Center Guide Binder (See Attachment C for an example). Election Officers will be required to disinfect their own stations every morning, and at night if not returning to that station the next day. Assisting Officers will be responsible for disinfecting and monitoring the booths and ICX machines
- Deep cleaning services, including cleaning of all hard surfaces, floors, touch points, and running of HEPA filters, will be offered to every Vote Center

D. Signs – Attachment D Samples

- "We Ask That You Mask", trilingual, inside and outside every Vote Center
- Entrance/Exit Signs, trilingual
- Observer/Poll Watcher sign, English only
- Sacramento County Maximum Occupancy Signs, already used by Sacramento County businesses, trilingual
- "Line Up Here" signs
- Numbers, to be placed on voting booths
- Sanitation Station Sign
- **E. Change of Location/Closure Procedure.** There is a chance that after the publication of locations in the County Voter Information Guide, a Vote Center may not be able to open, due to facility issues or lack of Election Officers. If this happens, Sacramento County will do the following:
 - Place a sandwich board with signage at the closed location with a list and map of the nearest Vote Center locations
 - Assign a team of two people to stand outside the closed location with a designated pink Vote by Mail bag to collect ballots from people dropping off their ballot
 - Update our website, voter look-up tool, SacVote app, and issue a media release
 - Ensure all phone bank representatives in VRE are aware of the change
- **F. Vote Center/Ballot Returns.** Vote Center staff and designated Ballot Transporters are to wear gloves when transporting materials. Staff at VRE will wear a new set of gloves to receive any materials or ballots from each location or Ballot Transporter. Ballot Transporters using a County or rental vehicle will be required to disinfect the vehicle prior to their shift ending.

II. ELECTION OFFICERS (POLL WORKERS)

- A. Recruitment. In July of 2020, availability cards were sent to over 10,000 Election Officers that Sacramento County has on file. Election Officers were instructed to complete and return the card, postage paid, or go online to confirm their availability for the November 3, 2020, Election. In addition, a comment space was provided for Election Officers to express their concerns regarding this election. Most comments expressed concern about PPE being provided. To the best of our ability, we will work to have trained "standby" Election Officers that can be deployed to assist with busy locations or step-in as a replacement.
- **B. Training.** Most of the training content will be available through our Election Officer EasyVote portal which will contain PowerPoint slides and accompanying audio and videos. A minimal amount of in-person training of Election Officers will still be required. Iin person training sessions will take place at the main VRE office at 7000 65th Street. Training will be "hands-on" with the check-in laptops, Mobile Ballot Printers, and ICX Machines. Each attendee will have a separate station with dedicated equipment. Attendance will be limited to maximum room capacity of 1 person per 100 square feet. **Attachment E** provides the layout for our "hands-on" training sessions. All Election Officers will be required to wear masks throughout training and at the Vote Centers.

In addition, Election Officers will receive mandatory COVID-19 training developed by the Sacramento County Department of Personnel Services (**Attachment F**). Inspectors will be required to go over the disinfectant procedures and site-specific safety instructions with their assigned Election Officers on site at the Vote Centers. Election Officers will attest by signature that they received the training.

- C. Traffic Directors. Traffic Directors will be assigned to every Vote Center. These Assisting Officers will be stationed outside the Vote Center with the pink ballot bag to accept ballots from voters dropping off their voted ballots. In addition, these Assisting Officers will be monitoring how many people are inside the voting area at one time, utilizing walkie talkies as needed, and offering masks and face shields to anyone waiting to enter. These Assisting Officers will be wearing pink lanyards with a plastic badge identifying them as Election Officers. Assisting Officers will be trained to check for signatures on the return envelope and will have one-time use pens and glue sticks available for voters. Gloves and hand sanitizer will be available. Gloves must be worn by the Assisting Officer when handling ballots or exchanging any materials.
- **D. Difficult Situations.** Presidential General Elections are always challenging and heated. During a pandemic, this will be compounded and altercations regarding mask usage, election security, and long lines are

expected. In addition to voter messaging and setting forth expectations of long lines on Election Day, we are working to provide our Election Officers with tips to stay safe and diffuse any situations. Sacramento County will be incorporating the Secretary of State's Guidance into procedures located in the Vote Center Guide Binder on how to de-escalate situations (Attachment G).

In addition, all Vote Center locations will be provided to County Sheriff and City Police Departments in case such a situation may arise. Police or Sheriff would only be dispatched if there was a threat or altercation that could not be handled by the Election Officers.

Training and all instructions will make it clear that no voter shall be turned away due to not wearing a mask.

II. BALLOT DROP BOXES & BALLOT COLLECTION. Sacramento County has reached out to grocery and retail store chains to host drop boxes within the County. Raley's/Bel-Air agreed to host Official Ballot Drop Boxes and VRE will be utilizing all locations in Sacramento County. VRE will continue to work with the Sacramento Public Libraries and our City Offices to host Ballot Drop Boxes. Our goal is to have 58 Ballot Drop Box locations open beginning October 5. 24-hour exterior boxes will be provided at VRE and at Citrus Heights City Hall.

Confirmed locations will be published on the VRE website mid-September, and will be included in the County Voter Information Guide, and in voter's Vote by Mail packet.

As controversy surrounds the United States Postal Service, VRE continues to be in communication with our local postal representatives. Regardless of the situation as November approaches, the concerns have already taken root throughout the nation. VRE is preparing for an increase number of ballots being dropped off by issuing additional boxes to all of our locations. Teams will be set-up to regularly check the boxes and pick-up ballots in accordance with the Emergency Ballot Pick-up standards.

We invite any community partners to assist VRE with ballot collection events, especially if there is an increase in need and VRE cannot accommodate the volume. Community partners would be deputized to accept ballots on VRE's behalf, just as all Ballot Drop Box locations have deputized staff. Chain of Custody forms and procedures are in place for community volunteers to assist with any events. Approval of any ballot collection event is at the discretion of the Registrar of Voters and will be done in accordance with election law and procedures.

All Ballot Drop Box locations have been surveyed using the Polling Place Accessibility Checklist and the boxes have been set-up to ensure physical accessibility. Facilities have been instructed to contact our office if they notice any obstructions or barriers throughout the voting period. In addition, phone number and email information is provided to all interior ballot boxes for voters to call in with questions or concerns.

III. VOTER REGISTRATION & ELECTIONS OFFICE

- **A.** General Office Set-up & Disinfectant Plan. Through April and May, VRE has worked to create a safe working environment at 7000 65th Street. This includes:
 - Portable plastic barriers at the front counter while awaiting a permanent installation of a plexiglass barrier
 - Plastic barriers between cubicles, including custom barriers for the phone bank
 - Markings on the floor where customers should stand to ensure social distancing
 - A designated entrance and exit
 - Stanchions for queuing customers
 - Mandatory mask policy for staff. Only exception is when staff is at their desk and more than 6 feet away from someone. Staff is encouraged to take breaks every hour to get fresh air
 - Signage of maximum occupancies in each room/area (1 person for every 100 square feet)
 - Signage requesting customers to wear masks. Masks will be offered to all customers without masks.
 - For customers without masks, they must remain behind a plastic barrier, stay 6 feet away, or wear a face shield
 - CDC COVID Posters
 - Take-a-number system deployed in the lobby
 - Hand Sanitizer stationed throughout the office
 - Disinfectant Plan (Attachment H)
 - A Material Safety Data Sheet (MSDS) is required under US OSHA Hazard Communication Standard and all new chemicals brought into the department will be evaluated and added to the MSDS.

In addition, staff is encouraged to stay home if they are not feeling well. Temperature checking procedures are currently being evaluated. The Registrar of Voters is actively working with Sacramento County's Director of Public Health for all election related activities.

B. Ballot Processing. Now that ballot processing can begin 29 days before Election Day, VRE will evaluate incoming volume to determine

the appropriate time to start processing returned ballots. **Attachment I** shows the layout for processing to continue safely. Maximum Occupancy will be monitored and enforced at all times, including the Ballot Counting Room. Virtual and live-streaming options to monitor election activities are currently being reviewed. Portable plastic barriers will be made available, along with PPE for all customers and staff. Canvass activities are still being determined.

C. Observers/Media. At all Vote Centers, Observers and Media will be required to wear a mask at all times. At VRE, Observers who plan to stay in one area longer than 15 minutes will be required to wear a mask AND a face shield. Social distancing will be enforced. VRE is currently evaluating ways to ensure social distancing while also maintaining transparency, such as virtual tours, live streaming of Election Night counting and returns, and projecting procedures on a wall or larger screen. In addition, Observers and Media must make a prior appointment, walk-ins will not be accommodated. There will be identified areas throughout the office where Observers and Media will be asked to stand.

IV. OUTREACH & MESSAGING

- A. Vote by Mail: All Vote by Mail packets will include:
 - Voter's official ballot
 - Pink Return Envelope
 - "I Voted" sticker insert
 - Vote Safe Insert (NEW) Attachment J

Voters will be encouraged to return their ballot early, by mail or Ballot Drop Box. VRE will continue to monitor the situation with the United States Postal Service. Misinformation regarding Vote by Mail, and the checks and balances in place for Vote by Mail, will continue to be a main talking point with any VRE outreach efforts.

B. Accessible Vote by Mail (AVBM). This option will be made available to all voters starting 29 days before Election Day.

VRE has provided instructions, from Disability Rights California, to all of our assisted living facilities, Resources for Independent Living locations, and hospitals on the AVBM option. In addition, VRE has posted a link to access the system on our homepage and a banner that links to more information about this option. For every presentation and webinar conducted by VRE, this option is provided. This option is also noted in our County Voter Information Guide and direct mailings to voters. VRE also recorded audio messaging for AccessNews.

After October 27, VRE will cease the mailing of ballots to voters. While VRE customer service representatives are already offering this option to voters when they call, this option will be advertised on our homepage and in radio advertisements after October 27.

Verbiage has been added to the AVBM system so voters can select COVID-19 as an option for using the system. Please see the <u>demo site</u> for exact verbiage.

All voters are eligible to use the AVBM option this election. The Secretary of State's website also provide voters to use this option.

- **C. Vote Center Procedures.** Notices will be mailed to every voter and placed on the VRE website informing voters of expectations for inperson voting. Voters will be encouraged to:
 - Wear a clean face covering
 - Bring comfortable shoes for waiting in line
 - Bring their County Voter Information Guide to help with communication during check-in and complete their Sample Ballot to limit their time in the voting area
 - Let the Vote Center staff know if they have a disability and need additional assistance

VRE is working with the Sacramento Kings and other community partners to emphasize the importance of voting early and avoiding lines on Election Day. With social distancing requirements in place and a limited number of voters allowed in the voting area, lines are to be expected.

- **D. Outreach Efforts.** While many events had to be cancelled due to COVID-19, such as our High School Mock Elections, the VRE Outreach team continues to find creative ways in dispersing election messaging throughout the community. Efforts include:
 - Distributing materials to grocery stores, including ethnic grocery stores in our historically low turnout areas
 - Distributing materials to food distribution and COVID testing sites
 - Distributing materials to schools
 - Distributing materials to organizations that are still providing services to customers
 - Locating virtual community events where we can talk about the upcoming election, even for two minutes
 - Providing articles and information to local print and enewsletters

- Providing Webinars and distributing materials to jails, hospitals, care homes, and assisted living facilities
- Coordinating a Joint County Outreach Campaign in our shared media market with El Dorado, Nevada, Placer, San Joaquin, Stanislaus, Sutter, Yolo, and Yuba. 30 second radio messages, digital advertising, and media events are being planned for September and October. A "kick-off" event is slated for September 17 at the West Sacramento Post Office. Details will be forthcoming
- Sacramento will continue to use the same media partners listed in <u>Appendix C</u> of the original Election Administration Plan, with the addition of a partnership with the Slavic Chamber of Commerce to assist with distributing printed materials, sharing information on social media, and creating partnerships with community and faith leaders
- Sacramento Kings will be working on advertisements with Regional Transit and offering free rides on Election Day
- **E. Workshops:** Due to the COVID-19 pandemic, VRE will be hosting virtual meetings regarding registration information, voting options, safety measures, and voter assistance. Virtual meetings for the disability community have been conducted with:
 - California Council of the Blind
 - National Federation of the Blind
 - Resources for Independent Living
 - NorCal Services for Deaf & Hard of Hearing

Virtual meetings for voter with language needs have been conducted with:

- APAPA
- United Latinos
- Slavic American Chamber
- Mercy Housing
- International Rescue Committee (Facebook Live)

In addition, the Registrar of Voters will be hosting

F. Toolkit & Resources:

- Voter Registration & Elections November General Toolkit
- Voting by Mail in Sacramento County

Attachment A - CVIG Sign Sample

SACRAMENTO COUNTY VOTER REGISTRATION AND ELECTIONS

2020 Presidential Primary Election County Voter Information Guide



If you want to view your County Voter Information Guide, you may see an electronic copy by visiting:

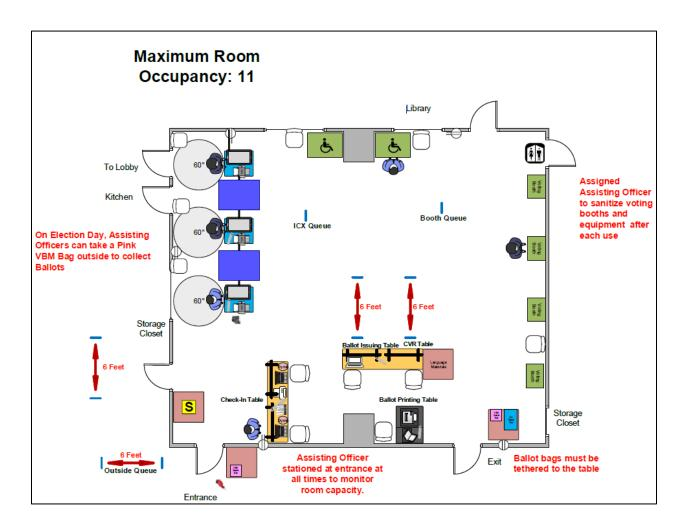
https://pollingplacelookupen.saccounty.net

Si desea consultar la Guía de Información para el Votante del Condado, puede obtener una copia electrónica visitando: https://pollingplacelookupen.saccounty.net

如要查看《縣選民資訊指南》,可造訪以下網站上的電子副本: https://pollingplacelookupen.saccounty.net



Attachment B - Vote Center Layout Sample



Attachment C - Vote Center Disinfectant Procedures



COVID-19 Vote Center Disinfectant Assignments County of Sacramento

Inspectors: It is your responsibility to ensure disinfectant procedures are being carried out daily and throughout the voting period as needed. Please initial at the start of each day once assignments are complete.

Full disinfecting should begin at the beginning of each day, instead of the end, because the virus starts to degrade on hard surfaces almost immediately. For your protection, we ask you count the ballots (with gloves) and leave everything where it is to clean the following day. *Exception*: if the Election Officer will not be returning the next day, then the cleaning must be don't that evening prior to close.

PLEASE KEEP THIS IN THE VOTER CENTER GUIDE BINDER.

Important:

- Use of MG Chemical 70% Isopropyl Alcohol will be used for disinfecting all technology, materials, and surfaces. PLEASE spray the solution into the ULINE cloths to wipe, not directly on the equipment/surfaces. Gloves and a mask MUST be worn during disinfectant procedures.
- Gloves and masks must be word by Election Officers at all times. Breaks/lunches are
 encouraged to be outside so Election Officers can remove their masks and breathe
 fresh air. Encourage numerous breaks outside.
- All opening and closing assignments must be performed with masks and gloves. Once set-up/take down is complete, the gloves shall be disposed of immediately.
- All Election Officers are required to disinfect their assigned stations each morning, or disinfect their station each night before they leave if they will not be returning to that station
- Assisting Officers are required to monitor voter behavior and disinfect ANY items the
 voter touches after use. AO's assignments MUST be done after every voter. In addition,
 any materials left over at booths, tables at the end of the day must be disposed of.
 Refer to your manual for abandoned ballot procedures, these are the same.
- If possible, do regularly disir
- The Ballot Ba return

Position	Assignment	Initial Start of Day
Check-in Officers	Check-in Laptops	
	DYMO Labelers	
	Mouse	
	USB Keys & Orange Bag	
	Desktop Printer	
	Applicable cords	
	File Organizer	
	Cradlepoint & cables (only if touched)	
	Tables & Chairs	
	Plastic Barriers	
Ballot Officers	ICX Activation Laptop & Card Reader	
	ICX Activation Cards	

Attachment D - Vote Center Sign Examples (NOT FINAL)

WE ARE PRACTICING SOCIAL DISTANCING We are implementing the mandatory social distancing protocols, as per the Sacramento County Public Health Order until it is extended, rescinded, superseded or amended by the Health Officer. Avoid entering the facility if you have a cough or fever Maintain a distance of 6 feet from others Sneeze or cough into a cloth or tissue, if not available, use your elbow Do not shake hands or engage in any unnecessary physical contact Max # of customers allowed at one time:



Attention Observers, Campaign Representatives, and Poll Watchers:

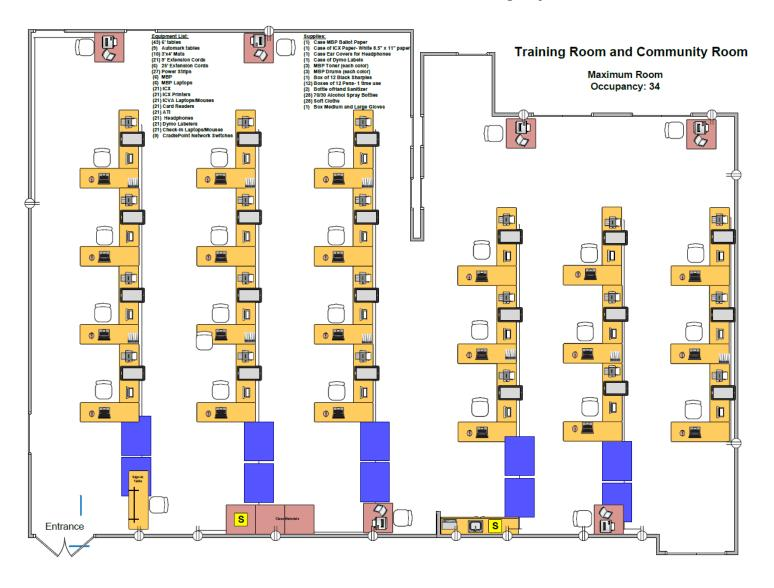
Due to social distancing requirements, only a limited number of people will be allowed in the voting area at one time. Please respect and prioritize the needs of the voters before entering the voting area. You must identify yourself to the Vote Center staff upon entry to the voting area.

Masks are required inside the voting area at all times. You must maintain a distance of least 6 ft away from all voters and Vote Center staff.

Violators will be asked to leave the voting area immediately and will not be permitted back into the building.

Thank you for your respect and cooperation.

Attachment E - Election Officer Training Layout



Attachment F - COVID Training Sample

Voter Registration and Elections Courtney Bailey-Kanelos Registrar of Voters



County of Sacramento

Divisions Campaign Services Outreach Precincts

Precincts
Registration
Vote by Mail
Voting Systems & Technology

COVID-19 Work Training

Prevention

The recommendations below will assist in preventing the virus from sprea

Washing Methods

- With soap and water for at least 20 seconds (hum the Happy Birthd Use hand sanitizer if soap and water are not available (with at least 70% isopropanol)
- Handwashing stations and/or hand sanitizing supplies are provide workplace. Please remember to use them frequently. To see specifi these stations and supplies, refer to your Worksite-Specific COVID-

Washing Frequency

- Before and after work shifts
- · Before and after work breaks
- After blowing your nose, coughing, or sneezing
- After using the restroom
- Before eating or preparing food
- After putting on, touching, or removing cloth face coverings

Centers for Disease Control and Prevention Website

- Visit the CDC website for more information regarding hand hygiene
- https://www.cdc.gov/handwashing/when-ho

- · Avoid sharing phones, mobile communication devices, desks, offices, or other work tools, supplies, and equipment, when possible
- If necessary, clean and disinfect shared items before and after use
- Never share Personal Protective Equipment (PPE) or face coverings Avoid sharing personal items with coworkers (e.g. dishes, cups, utensils, towels,

Social Distancing

Face Coverings

- Avoid large gatherings
 Maintaining distance (six feet or more) from others when possible both at work and
- Avoid close contact with people who are sick, Remember that some people without symptoms may be able to spread virus

Greetings

- Use non-contact forms of greetings.

 - Do not shake hands or other contact greetings.
 Some non-contact greetings include nodding your head, pressing your hands together and nodding, lifting your hand in front of your eyes with your palm in, waving, verbal greetings, etc.

Regardless of what method of greeting you and your workplace choose to use, practice frequent handwashing and hand sanitizing

Etiquette

Coughing and Sneezing

cough or s

Throw use

Sharing Items

Precautions

It is important to avoid coming to work if you are experiencing any of the following:

- Cough
- Shortness of breath or difficulty breathing Fatigue Muscle or body aches
- Headache
- New loss of taste or smell
- Sore throat
- Congestion or runny nose Nausea or vomiting
- Diarrhea
 If you or someone you live with has been diagnosed with COVID-19

Stay home when you are sick

- Follow your absence reporting procedures
 Contact and follow the advice of your medical provider
 Employees with acute respiratory illness will be sent home
- Inform your supervisor if someone at home is sick with COVID-19

Symptom Checker Through Self-Screening

Follow the CDC guidelines for self-screening and taking your temperature. Some common symptoms include:

- Fever or chills
- Cough
- Shortness of breath or difficulty breathing Fatigue
- Muscle or body aches Headache New loss of taste or smell
- Sore throat Congestion or runny nose
- · Nausea or vomiting
- *This list is not all possible symptoms

If you do have symptoms, contact and follow the advice of your medical provider. For severe symptoms including persistent pain or pressure in the chest, confusion, or bluish lips or face, seek emergency medical attention. ct the wearer and are not Personal Protective

tect people near the wearer, but do not replace the need frequent handwashing

es wear face coverings/masks (unless they have an nose, mouth, and chin:

enter, and indoor public space member of the public

e visited by members of the public, regardless of

m the public is present at the time

ch as hallways, stairways, elevators, and parking

sed area where other people are present when unable to

iblic spaces when maintaining a physical distance of 6 ft.

that face coverings/masks be worn when driving and ers are present

Attachment G – De-escalation Tips



Election Officer De-escalation Tips County of Sacramento

Allow all voters with or without a face covering into the voting area, regardless of reason (refusal, medical reasons, etc). Let them know additional time is needed for safety protocols. No voter shall be turned away if they are not wearing a mask.

Phrases:

- "Your right to vote is going to be respected. Please give us time to organize the area to allow additional physical distance between you, our fellow election workers and other voters"
- "We are doing the best that we can, we ask for your patience"

Key Elements:

- Speak with a calm voice at a normal volume.
- Communicate with posture and expression that you are confident the voter will understand that their right to vote will be respected.
- Resist the urge to engage on the underlying objection or theories
- Repeatedly use words like "You're going to get to vote" or "We will get you to the voting booth as quickly as possible"
- Remember that serving the voter quickly, with less conflict, will best ensure your safety and that of other workers and voters.
- Have more than 1 worker present in any situation of conflict one deescalating while the other evaluates the intensity of the situation
- Have a plan for calling in additional help from security or law enforcement
 - Code phrase to alert staff: "Is Jamie here?" when no one named Jamie is working
 - Save important numbers in personal phones

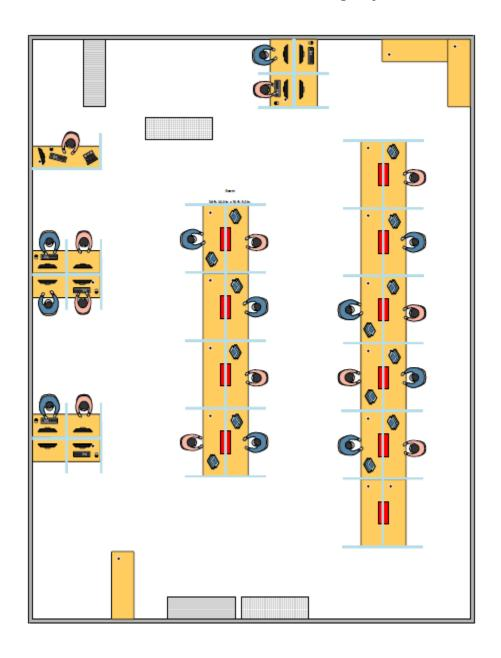
When to escalate: We will not tolerate any inappropriate behavior or harassment of election staff or voters. Voters that do not cooperate shall be asked to leave the voting area.

- Ask the voter to step outside and offer a ballot "to-go" where the voter can complete their ballot outside and deposit in the pink ballot bag.
- Call 911 for immediate emergency or contact local law enforcement
- Give the voter the direct line to our Registrar of Voters, Courtney Bailey-Kanelos: (916) 875-6060 for any complaints.

Attachment H – VRE Disinfectant Plan

Phone Twice Daily All Staff	Cubicle/Office	Recommended Cleaning Schedule	Assigned to
Desk Surface Office Door Handles (if applicable) Once Daily All Staff Office Door Handles Recommended Cleaning Schedule Lobby 10 Shared Restrooms Twice Daily CSVPBM Lobby 10 Shared Restrooms Twice Daily CSVPBM Lobby 10 Shared Restrooms Twice Daily CSVPBM South Warehouse Entry Twice Daily Training Room Once Daily or more as needed Last user BOD Room (2 doors) Once to Twice Daily depending on use PBO Room (2 doors) Once Daily Registration Once Daily Registration Once Daily Registration Door Bailot Counting Room Once Daily Registration Once Daily Restroom to Warehouse (if not propped) Once Daily Restroom to Warehouse Gated area to Small Warehouse As needed Warehouse Gated area to Small Warehouse As needed Warehouse Admin Area to Small Warehouse Admin Area to Small Warehouse Admin Area to Small Warehouse Disclosure Room to South Parking Lot Disclosure Room to Pato Disclosure Room to Pato Disclosure Room to Pato Door - Registration to South Parking Lot Door - Registration to South Parking Lot Door - Breakroom to Pato Door - Breakroom to Pato Twice Daily Marehouse Once Daily or more as needed Warehouse Disclosure Room Handles Once Daily or more as needed Admin Narehouse Once Daily or more as needed Admin Marehouse Disclosure Room Handles Once Daily or more as needed Admin Marehouse Once Daily or more as needed Admin Marehouse Door - Breakroom to Pato Twice Daily Admin Narehouse Once Daily or more as needed Admin Microwave Doors/Control Panel Once Daily or more as needed Admin Microwave Doors/Control Panel Once Daily or more as needed Admin Microwave Doors/Control Panel Once Daily or more as needed Admin Microwave Doors/Control Panel Once Daily or more as needed Admin Microwave Doors/Control Panel Once Daily or more as needed Admin Microwave Doors/Control Panel Once Daily or more as needed Admin Water Daily Facility Manager Facility M	Phone	Twice Daily	All Staff
Doors/Handles (if applicable)	Keyboard/Mouse	Twice Daily	All Staff
Doors/Handles	Desk Surface	Twice Daily	All Staff
Lobby to Shared Restrooms Lobby to Shared Restrooms Twice Daily CSVBM Lobby to Shared Restrooms Twice Daily CSVBM South Warehouse Entry Twice Daily South Warehouse Entry Twice Daily Training Room Once Daily or more as needed Last user BOD Room (2 doors) Once Daily Registration Once Daily Registration to South Parking Lot Once Daily or more as needed Warehouse Registration Registration to South Parking Lot Once Daily or more as needed Registration Registration Registration to South Parking Lot Once Daily or more as needed CS Registration Resistration to South Parking Lot Once Daily or more as needed CS Registration Recommended Cleaning Schedule Assigned to Door - Breakroom to Patio Door - Registration Resistration Resistration Recommended Cleaning Schedule Admin Refrigerator Handles Once Daily or more as needed Admin Refrigerator Handles Twice Daily Admin Refrigerator Handles Twice Daily Admin Refrigerator Handles Twice Daily Resistration	Office Door Handles (if applicable)	Once Daily	All Staff
Lobby to Shared Restrooms Lobby to Shared Restrooms Lobby to Office Area Twice Daily CSVBM Lobby to Office Area Twice Daily CSVBM South Warehouse Entry Training Room Once Daily or more as needed Last user BOD Room (2 doors) Once Daily Petition Room Once Daily Registration Ballot Counting Room Once Daily Breakroom to Warehouse (if not propped) Once Daily, if entry CSVBM Warehouse Registration Breakroom to Warehouse (if not propped) Once Daily, if entry Warehouse Gated area to Small warehouse As needed Warehouse Exit Door - Registration to South Parking Lot Once Daily or more as needed Warehouse Exit Door - Registration to South Parking Lot Once Daily or more as needed Warehouse Disclosure Room Handles Once Daily or more as needed CS Breakroom Recommended Cleaning Schedule Assigned to Door - Breakroom to Patio Door - Ler coom Twice Daily or more as needed Admin Breakroom Tables Once Daily or more as needed Admin Refrigerator Handles Once Daily or more as needed Admin Refrigerator Handles Twice Daily Admin Refrigerator Handles Twice Daily Admin Refrigerator Handles Twice Daily Facility Manager Fusith Handles Twice Daily Facility Manager Facility Manager Facility Manager Fusith Handles Twice Daily Facility Manager Facility Manager Facility Manager Facility Manager Facility Manager Facilit			
Lobby to Shared Restrooms Twice Daily CSVBM South Warehouse Entry Training Room Once Daily or more as needed Last user BOD Room (2 doors) Once Daily or more as needed Last user Room Once Daily or more as needed Last user Room Once Daily or more as needed Last user Room Once Daily or more as needed Last user Room Once Daily Registration Recommended Cleaning Schedule Assigned to Door - Breakroom to Patio Registration Refigerator Handles Recommended Cleaning Schedule Resigned to Donce Daily or more as needed Admin Refigerator Handles Recommended Cleaning Schedule Resigned to Donce Daily or more as needed Admin Refigerator Handles Recommended Cleaning Schedule Resigned to Donce Daily or more as needed Admin Refigerator Handles Recommended Cleaning Schedule Resigned to Donce Daily or more as needed Admin Refigerator Handles Restrooms Recommended Cleaning Schedule Resigned to Donce Daily Facility Manager Faucet Handles Restrooms Recommended Cleaning Schedule Resigned to Donce Daily Facility Manager Faucet Handles Restrooms Recommended Cleaning Schedule Resigned to Donce Daily Facility Manager Faci	Doors/Handles	Recommended Cleaning Schedule	Assigned to
Lobby to Office Area Twice Daily	Lobby Push Handles	Twice Daily	CS/VBM
South Warehouse Entry Twice Daily Warehouse	Lobby to Shared Restrooms	Twice Daily	CS/VBM
Training Room Once Daily or more as needed DORD Room (2 doors) Once to Twice Daily depending on use Outlet Room Once Daily CS Petition Room Once Daily Registration Ballot Counting Room Once Daily Breakroom to Warehouse (if not propped) Once Daily; if entry VST Breakroom to Warehouse (if not propped) Once Daily; if entry VST Breakroom to Warehouse Gated area to Small warehouse Gated area to Large Warehouse Gated area to Large Warehouse As needed Warehouse Gated area to Large Warehouse As needed Warehouse Man Door by North Roil Up As needed Warehouse Once Daily or more as needed Warehouse Exit Doors (Northwest and Southwest Corners) Once Daily or more as needed Warehouse Once Daily or more as needed Warehouse Once Daily or more as needed Once Daily or more as ne	Lobby to Office Area	Twice Daily	CS/VBM
BOD Room (2 doors)	South Warehouse Entry	Twice Daily	Warehouse
Quiet Room	Training Room	Once Daily or more as needed	Lastuser
Petition Room			
Ballot Counting Room Breakroom to Warehouse (if not propped) Gated area to Small warehouse Gated area to Large Warehouse Gated area to Large Warehouse As needed Warehouse Man Door by North Roll Up As needed Warehouse As needed Warehouse Admin Area to Small Warehouse Discoure Registration to South Parking Lot Warehouse Exit Door - Registration to South Parking Lot Warehouse Exit Door (Northwest and Southwest Corners) Disclosure Room Handles Once Daily or more as needed Warehouse Disclosure Room Handles Recommended Cleaning Schedule Assigned to Door - Breakroom to Patio Door - Breakroom to Patio Door - Breakroom to Patio Door - Breakroom Tables Once Daily or more as needed Admin Ritchen Counter Once Daily or more as needed Admin Ritchen Counter Admin Ritchen Counter Once Daily or more as needed Admin Refrigerator Handles Twice Daily Admin Microwave Doors/Control Panel Once Daily or more as needed Admin Microwave Doors/Control Panel Restrooms Recommended Cleaning Schedule Assigned to Door Handles Twice Daily Facility Manager Facility Manager Facility Manager Facility Manager Facility Manager Facility Manager Flush Handles Twice Daily Facility Manager Facility Manager Flush Handles Twice Daily Facility Manager Facility Manager Facility Manager Flush Handles Twice Daily Facility Manager Fa		Once Daily	
Greakroom to Warehouse (if not propped)			
Gated area to Small warehouse Gated area to Large Warehouse As needed Warehouse Man Door by North Roll Up As needed Warehouse As needed Warehouse Admin Area to Small Warehouse Exit Door - Registration to South Parking Lot Warehouse Exit Doors (Northwest and Southwest Corners) Disclosure Room Handles Once Daily or more as needed Warehouse Disclosure Room Handles Once Daily or more as needed CS Breakroom Recommended Cleaning Schedule Assigned to Door - Breakroom to Patio Twice Daily Admin Door - Ice room Twice Daily or more as needed Admin Kitchen Counter Once Daily or more as needed Admin Kitchen Counter Once Daily or more as needed Admin Refrigerator Handles Twice Daily Water Dispenser Controls Twice Daily Admin Microwave Doors/Control Panel Once Daily or more as needed Admin Microwave Doors/Control Panel Once Daily or more as needed Admin Restrooms Recommended Cleaning Schedule Assigned to Door Handles Twice Daily Facility Manager Faucet Handles Twice Daily Facility Manager Faucet Handles Twice Daily Facility Manager Facilit			
As needed Warehouse Admin Area to Small Warehouse As needed Warehouse Exit Door - Registration to South Parking Lot Once to Twice Daily depending on use Registration Warehouse Exit Doors (Northwest and Southwest Corners) As needed Warehouse Disclosure Room Handles Once Daily or more as needed Warehouse Once Daily or more as needed CS			
Man Door by North Roll Up Admin Area to Small Warehouse Admin Area to Small Warehouse Exit Door - Registration to South Parking Lot Warehouse Exit Doors (Northwest and Southwest Corners) Disclosure Room Handles Once Daily or more as needed Warehouse Disclosure Room Handles Once Daily or more as needed CS Breakroom Recommended Cleaning Schedule Door - Breakroom to Patio Door - Breakroom Tables Once Daily or more as needed Admin Breakroom Tables Once Daily or more as needed Admin Kitchen Counter Once Daily or more as needed Admin Refrigerator Handles Twice Daily Microwave Doors/Control Panel Once Daily or more as needed Admin Microwave Doors/Control Panel Once Daily or more as needed Admin Microwave Doors/Control Panel Once Daily or more as needed Admin Microwave Doors/Control Panel Once Daily or more as needed Admin Microwave Doors/Control Panel Once Daily or more as needed Admin Microwave Doors/Control Panel Once Daily or more as needed Admin Microwave Doors/Control Panel Once Daily or more as needed Admin Microwave Doors/Control Panel Once Daily or more as needed Admin Restrooms Recommended Cleaning Schedule Assigned to Door Handles Twice Daily Facility Manager Faucet Handles Twice Daily Facility Manager Facility Manager Facet Handles Twice Daily Facility Manager Facet Handles Twice Daily Facility Manager Facet Handles Twice Daily Facility Manager Facility Manager Facet Daily Facili			
Admin Area to Small Warehouse Once Daily or more as needed Warehouse Exit Door - Registration to South Parking Lot Once to Twice Daily depending on use Registration Warehouse Warehouse Warehouse Warehouse Warehouse Once Daily or more as needed CS			
Exit Door - Registration to South Parking Lot Warehouse Exit Doors (Northwest and Southwest Corners) As needed Warehouse Disclosure Room Handles Once Daily or more as needed CS Breakroom Recommended Cleaning Schedule Door - Breakroom to Patio Door - Breakroom Tables Twice Daily Breakroom Tables Once Daily or more as needed Admin Conce Daily or more as needed Admin Breakroom Tables Once Daily or more as needed Admin Refrigerator Handles Twice Daily Water Dispenser Controls Twice Daily Microwave Doors/Control Panel Restrooms Recommended Cleaning Schedule Assigned to Once Daily or more as needed Admin Restrooms Recommended Cleaning Schedule Assigned to Once Daily or more as needed Admin Twice Daily Admin Restrooms Recommended Cleaning Schedule Assigned to Door Handles Twice Daily Facility Manager Faucet Handles Twice Daily Facility Manager Facility Manager Facen Daily Facility Manager Facen Daily Facility Manager Facen Daily Facility Manager Twice Daily Facility Manager Facen Daily Facility Manager Twice Daily Facility Manager Facen Daily Facility Manager Twice Daily Facility Manager Facen Daily Facility Manager Fa			
Warehouse Exit Doors (Northwest and Southwest Corners) As needed Warehouse Disclosure Room Handles Once Daily or more as needed CS Breakroom Recommended Cleaning Schedule Assigned to Door - Breakroom to Patio Twice Daily Admin Door - Ice room Twice Daily or more as needed Admin Breakroom Tables Once Daily or more as needed Admin Kitchen Counter Once Daily or more as needed Admin Refrigerator Handles Twice Daily Admin Water Dispenser Controls Twice Daily or more as needed Admin Microwave Doors/Control Panel Once Daily or more as needed Admin Restrooms Recommended Cleaning Schedule Assigned to Door Handles Twice Daily Facility Manager Faucet Handles Twice Daily Facility Manager Counter Tops Twice Daily Facility Manager Flush Handles Twice Daily Facility Manager Water Fountain Push Bars Twice Daily Facility Manager Soap Dispenser Twice Daily Facility Manager Soap Dispenser Twice Daily Fa			
Disclosure Room Handles Recommended Cleaning Schedule			
Breakroom Door - Breakroom to Patio Twice Daily Door - Ice room Twice Daily or more as needed Admin Refrigerator Handles Twice Daily or more as needed Admin Water Dispenser Controls Microwave Doors/Control Panel Restrooms Restrooms Recommended Cleaning Schedule Refrigerator Handles Twice Daily or more as needed Admin Microwave Doors/Control Panel Restrooms Recommended Cleaning Schedule Restrooms Recommended Cleaning Schedule Restrooms Recommended Cleaning Schedule Restrooms Recommended Cleaning Schedule Twice Daily Facility Manager Faucet Handles Twice Daily Facility Manager Faucet Handles Twice Daily Facility Manager Flush Handles Twice Daily Facility Manager Facility Manager Facility Manager Facility Manager Recommended Cleaning Schedule Recommended Cleaning Schedule Counter in Lobby Once daily, as needed once open to public CSV/BM VBM Tables Once before use then daily as needed VBM/Registration			
Door - Breakroom to Patio Twice Daily Admin	Disclosure Room Handles	Once Daily or more as needed	CS
Door - Breakroom to Patio Twice Daily Admin			
Door - Ice room Breakroom Tables Once Daily or more as needed Admin Kitchen Counter Once Daily or more as needed Admin Refrigerator Handles Twice Daily Mater Dispenser Controls Microwave Doors/Control Panel Once Daily or more as needed Admin Microwave Doors/Control Panel Once Daily or more as needed Admin Microwave Doors/Control Panel Once Daily or more as needed Admin Restrooms Recommended Cleaning Schedule Twice Daily Facility Manager Faucet Handles Twice Daily Facility Manager Facility Manager Flush Handles Twice Daily Facility Manager Flush Handles Twice Daily Facility Manager Facility Manager Facility Manager Twice Daily Facility Manager Twice Daily Facility Manager Facility Manager Facility Manager Facility Manager Facility Manager Facility Manager Twice Daily Facility Manager Facility M			
Breakroom Tables Kitchen Counter Once Daily or more as needed Admin Refrigerator Handles Twice Daily Mater Dispenser Controls Microwave Doors/Control Panel Once Daily or more as needed Admin Microwave Doors/Control Panel Once Daily or more as needed Admin Microwave Doors/Control Panel Once Daily or more as needed Admin Restrooms Recommended Cleaning Schedule Assigned to Twice Daily Facility Manager Faucet Handles Twice Daily Facility Manager Facuet Handles Twice Daily Facility Manager Flush Handles Twice Daily Facility Manager Flush Handles Twice Daily Facility Manager Twice Daily Facility Manager Twice Daily Facility Manager Facility Manager Twice Daily Facility Manager Twice Daily Facility Manager Facility Manager Twice Daily Facility Manager Twice Daily Facility Manager Facility Manager Twice Daily Facility Manager Twice Daily Facility Manager Twice Daily Facility Manager Twice Daily Facility Manager		,	
Kitchen Counter Refrigerator Handles Twice Daily Water Dispenser Controls Microwave Doors/Control Panel Restrooms Restrooms Recommended Cleaning Schedule Facility Manager Faucet Handles Twice Daily Facility Manager Flush Handles Twice Daily Facility Manager Flush Handles Twice Daily Facility Manager Flush Handles Twice Daily Facility Manager Facility Manager Flush Handles Twice Daily Facility Manager Flush Handles Twice Daily Facility Manager Facility Manager Flush Handles Twice Daily Facility Manager Facilit		,	
Refrigerator Handles Water Dispenser Controls Twice Daily Microwave Doors/Control Panel Once Daily or more as needed Admin Restrooms Recommended Cleaning Schedule Twice Daily Facility Manager Faucet Handles Twice Daily Facility Manager Faucet Handles Twice Daily Facility Manager Faucet Handles Twice Daily Facility Manager Facility Manager Fush Handles Twice Daily Facility Manager Flush Handles Twice Daily Facility Manager Facility Manager Facility Manager Facility Manager Twice Daily Facility Manager Facility Manager Facility Manager Facility Manager Facility Manager Twice Daily Facility Manager			
Water Dispenser Controls Microwave Doors/Control Panel Conce Daily or more as needed Admin Restrooms Recommended Cleaning Schedule Twice Daily Facility Manager Faucet Handles Faucet Handles Faucet Daily Facility Manager Faculty Facility Manager Fush Handles Twice Daily Facility Manager Flush Handles Facility Manager Fush Counter Tops Twice Daily Facility Manager Flush Handles Facility Manager Facility Manager Facility Manager Twice Daily Facility Manager Twice Daily Facility Manager Facility Manager Once Daily Facility Manager Facility		•	
Microwave Doors/Control Panel Once Daily or more as needed Admin			
Restrooms Recommended Cleaning Schedule Door Handles Twice Daily Facility Manager Faucet Handles Twice Daily Facility Manager Twice Daily Facility Manager Flush Handles Twice Daily Facility Manager Flush Handles Twice Daily Facility Manager Facility Manager Facility Manager Twice Daily Facility Manager Twice Daily Facility Manager Facility Manager Twice Daily Facility Manager Facility Manager Facility Manager Twice Daily Facility Manager Tw			
Door Handles Twice Daily Facility Manager Faucet Handles Twice Daily Facility Manager Counter Tops Twice Daily Facility Manager Flush Handles Twice Daily Facility Manager Flush Handles Twice Daily Facility Manager Water Fountain Push Bars Twice Daily Facility Manager Soap Dispenser Twice Daily Facility Manager Twice Daily Facility Manager Facility Manager Twice Daily Facility Manager Twice Daily Facility Manager Twice Daily Facility Manager Twice Daily Facility Manager General Office Recommended Cleaning Schedule Counter in Lobby Once daily, as needed once open to public CS/VBM VBM Tables Once before use then daily as needed VBM/Registration	Microwave Doors/Control Panel	Once Daily or more as needed	Admin
Door Handles Twice Daily Facility Manager Faucet Handles Twice Daily Facility Manager Counter Tops Twice Daily Facility Manager Flush Handles Twice Daily Facility Manager Flush Handles Twice Daily Facility Manager Water Fountain Push Bars Twice Daily Facility Manager Soap Dispenser Twice Daily Facility Manager Twice Daily Facility Manager Facility Manager Twice Daily Facility Manager Twice Daily Facility Manager Twice Daily Facility Manager Twice Daily Facility Manager General Office Recommended Cleaning Schedule Counter in Lobby Once daily, as needed once open to public CS/VBM VBM Tables Once before use then daily as needed VBM/Registration			
Door Handles Twice Daily Facility Manager Faucet Handles Twice Daily Facility Manager Counter Tops Twice Daily Facility Manager Flush Handles Twice Daily Facility Manager Flush Handles Twice Daily Facility Manager Water Fountain Push Bars Twice Daily Facility Manager Soap Dispenser Twice Daily Facility Manager Twice Daily Facility Manager Facility Manager Twice Daily Facility Manager Twice	Destrooms	December of all Classics Cabadula	Assissadas
Faucet Handles Twice Daily Facility Manager Counter Tops Twice Daily Facility Manager Flush Handles Twice Daily Facility Manager Flush Handles Twice Daily Facility Manager Facility Manager Facility Manager Twice Daily Facility Manager Facility		-	
Counter Tops Twice Daily Facility Manager Flush Handles Twice Daily Facility Manager Water Fountain Push Bars Twice Daily Facility Manager Soap Dispenser Twice Daily Facility Manager Twice Daily Facility Manager Facility Manager Twice Daily Facility Manager General Office Recommended Cleaning Schedule Counter in Lobby Once daily, as needed once open to public CS/VBM VBM Tables Once before use then daily as needed VBM/Registration		,	
Flush Handles Twice Daily Facility Manager Water Fountain Push Bars Twice Daily Facility Manager Soap Dispenser Twice Daily Facility Manager Twice Daily Facility Manager General Office Recommended Cleaning Schedule Counter in Lobby Once daily, as needed once open to public CS/VBM VBM Tables Once before use then daily as needed VBM/Registration			
Water Fountain Push Bars Twice Daily Facility Manager Twice Daily Facility Manager Twice Daily Facility Manager Facility Manager Facility Manager Twice Daily Facility Manager Twice Daily Facility Manager Facility Manager Facility Manager Twice Daily Facility Manager Facility Manager Facility Manager Twice Daily Facility Manager Facility Mana			
Soap Dispenser Twice Daily Facility Manager General Office Recommended Cleaning Schedule Counter in Lobby Once daily, as needed once open to public VBM Tables Once before use then daily as needed VBM/Registration			
General Office Recommended Cleaning Schedule Assigned to Counter in Lobby Once daily, as needed once open to public CS/VBM VBM Tables Once before use then daily as needed VBM/Registration			
Counter in Lobby Once daily, as needed once open to public CS//BM VBM Tables Once before use then daily as needed VBM/Registration	Soap Dispenser	Twice Dally	Facility Manager
Counter in Lobby Once daily, as needed once open to public CS//BM VBM Tables Once before use then daily as needed VBM/Registration			
Counter in Lobby Once daily, as needed once open to public CS//BM VBM Tables Once before use then daily as needed VBM/Registration	General Office	Recommended Cleaning Schedule	Assigned to
VBM Tables Once before use then daily as needed VBM/Registration		-	
, , ,			
II Computer Terminals (a) Phone Hank IOnce before use then daily as needed IRegistration I	Computer Terminals @ Phone Bank	Once before use then daily as needed	Registration
Registration Coffee Bar (counter, soap dispenser and water faucet ha Once before use then daily as needed Registration	Registration Coffee Bar (counter, soan dispenser and water faucet ha	Once before use then daily as needed	
Mail Table - Campaigns Once daily or more as needed CS			
Shared units (copy, fax, printers, scanners, projectors) After use By user, after use		,	
Light Switches Once daily, or more as needed Last one to leave, by section			
Vehicles After use Last user			
Computer Terminals @ Lobby Once daily, as needed once open to public CS/VBM, after use			
once daily, as needed once open to public Oorvibii, alter use	Computer Fernindia (& Copp)	once daily, as needed once open to public	CONTENT, ditor tipo

Attachment I – Ballot Processing Layout



Attachment J

Vote by Mail. Simple. Safe. Secure.



November 3, 2020 Presidential General Election

Made a mistake on your ballot?

If you make a mistake on your ballot, cross out the wrong oval and fill in the correct oval, or call (916) 875-6155 for a replacement ballot.



Sign your ballot return envelope

Remember to sign your pink postage paid ballot return envelope. Your ballot will not be counted without your signature.



Return your ballot early!

Return your ballot at any Ballot Drop Box, Vote Center, or mail it back - no stamp needed! Mailing it? Make sure it is postmarked by Election Day. If at all possible, please vote early. Early ballots are counted first!

Track the status of your Vote by Mail ballot

BallotTrax, a free ballot tracking and alert system, is available to voters who wish to track the status of their Vote by Mail ballots - from printed to accepted. Sign up at ballottrax.net/voter/



County of Sacramento Voter Registration and Elections 7000 65th Street, Suite A Sacramento, CA 95823 Call toll free (800) 762-8019 Visit elections.saccounty.net Download the SacVote app